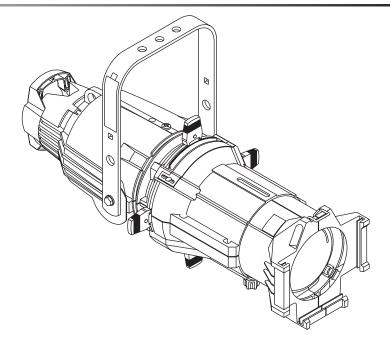
ELECTRONIC THEATRE CONTROLS

450 Series



SPECIFICATIONS

Ellipsoidal lighting fixture

Ellipsoidal	lighting fixture
PHYSICAL	Die cast aluminum construction
	Rotating shutter assembly ±25°
	20 gauge stainless steel shutters in a tri-plane assembly
	Interchangeable lens tubes with smooth-running
	teflon guides provide six user-fit field angle options
	Thermally insulated rear handle
	High impact, thermally insulated knobs and shutter handles
	Two accessory slots, and a top mounted, gel frame retainer
	Steel yoke with two mounting positions
	Positive locking single-clutch fixture body
	Slot for glass or stainless steel patterns
	Slot with sliding cover for motorized pattern devices or optional iris
	UL and cUL listed
ELECTRICA	L115-240V, 50/60Hz
	High temperature 3-conductor 36" leads in a glass
	fiber outer sleeve
	Supports ETC Dimmer Doubling™ technology
LAMP	750W maximum
	HPL — compact tungsten filament contained in a krypton-filled quartz envelope (see table for suitable lamp types)
	Patented filament geometry makes for extremely
	efficient light collection and transmission
	Integral die cast aluminum heat sink lamp base
OPTICAL	Projector-quality, high contrast aspheric lens
	Faceted borosilicate reflector with multi-layer
	dichroic coating
	95% of visible light reflected through the optical train
	90% of infrared radiation (heat) passes through the reflector
	Reflector secured with anti-vibration shock mounts
	Lens(es) secured with anti-vibration shock mounts
	Tool free lamp centering (X/Y) and peak/flat (Z)
	adjustment knobs
	Positive locking X, Y and Z adjustments, unaffected
	by relamping
	Beam edge continually adjustable hard-to-soft
	Interchangeable lens barrels permit selection of 5°, 10°, 19°, 26°, 36°, and 50° field angles

ORDERING INFORMATION

Source Four

Model#	Description			
450	50° ellipsoidal (black)			
450-1	50° ellipsoidal (white)			
	Four are supplied with C-clamp, color frame			

and 3' (96cm) leads as standard

Connector Designation

Use Suffixes below to specify Factory-Fitted Connector type

Model#	Description				
А	Parallel-blade U-ground connector				
В	Two-pin and ground, 20 amp connector				
С	Grounded, 20 amp, twistlock connector				
Μ	Dimmer Doubling [™] Connector (NEMA L515P)				

Source Four Accessories

Model#	Description				
450LT	50° lens tube with lens installed (black)				
450LT-1	50° lens tube with lens installed (white)				
400CC	C-clamp (included)				
400PH-A	Pattern holder (A size)				
400PH-B	Pattern holder (B size)				
400PH-G	Glass pattern holder				
400SC	Safety cable				
400RS	Drop–in iris				
400CF	Colorframe (6.25") (included)				
400DN	Donut (6.25")				
400TH	Top hat				
400HH	Half hat				
400GE	Gel extender				
407GE	Conical gel extender				
407CF	7.5" Square color frame				
400FB	Source Four Fixture Body, Single Clutch				

Note: For colors other than black or white, please call ETC.

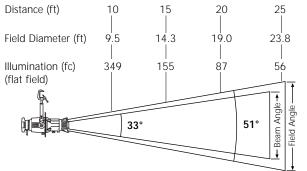


450 Series

PHOTOMETRIC

All photometric data in this document was prepared using standard production fixtures, and the Prometric[™] CCD measurement system. Fixtures were adjusted for cosine distribution, and were tested with a calibrated HPL 750/115V 21,900 lumens lamp at its rated voltage. All data were normalized to nominal lamp lumens.

50°



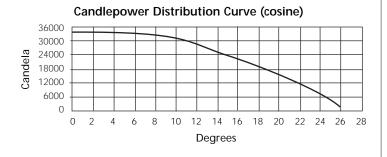
For illumination with any lamp, multiply the candlepower of a beam spread by the multiplying factor (mf) shown for that lamp.

To determine illumination in footcandles or lux at any throw distance, divide candlepower by distance squared.

For Field diameter at any distance, multiply distance by .95

For Beam diameter at any distance, multiply distance by .60

Metric Conversions: For Meters multiply feet by .3048 For Lux multiply footcandles by 10.76



Source Four 50° cosine

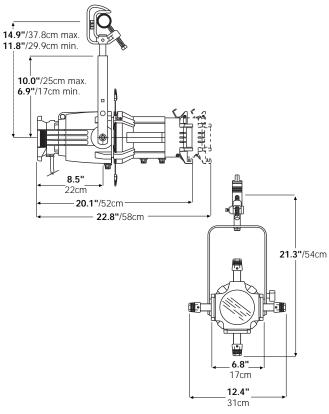
Degree	Candlepower	Field Lumens	Beam Lumens	Efficiency
50°	34,900	12,400	8,220	56.6%

Lamp code	Watts	Volts	Initial Lumens	Color Temp.	Average Rated Life	MF
HPL 750/115	750	115	21,900	3,250°	300	1.00
HPL 575/115	575	115	16,520	3,250°	300	0.87
HPL 575/115X	575	115	12,360	3,050°	2000	0.66
HPL 575/120	575	120	16,460	3,250°	300	0.87
HPL 375/115	375	115	10,540	3,200°	300	0.55
HPL 375/115X	375	115	8,060	3,000°	1000	0.43
HPL 550/77*	550	77	16,170	3,250°	300	0.87
HPL 550/77X*	550	77	12,160	3,050°	2000	0.66
HPL 750/230	750	230	19,400	3,200°	300	0.90
HPL 750/240	750	240	19,400	3,200°	300	0.90
HPL 575/230	575	230	14,900	3,200°	400	0.76
HPL 575/240	575	240	14,900	3,200°	400	0.76
HPL 575/230X	575	230	11,780	3,050°	1500	0.61
HPL 575/240X	575	240	11,780	3,050°	1500	0.64
HPL 375/230X	375	230	7,800	3,050°	1000	0.38
HPL 375/240X	375	240	7,800	3,050°	1000	0.38

*77V lamps are intended for use with the ETC Dimmer Doubler™

PHYSICAL

Warning: Use of lamps other than HPL will void UL/cUL safety approval and product warranty. Source Four is rated for 750W maximum.



Source Four Weights

Model	odel Fixture Weight* Shipping Weight			y Weight
	lbs	kgs	lbs	kgs
50°	14	6.3	20	9.1

* Add 2.3 lbs for C-clamp



Electronic Theatre Controls

Americas • 3030 Laura Lane Middleton, WI 53562 • Tel: (+1) 608 831 4116 • Fax: (+1) 608 836 1736 • Toll free: 800 688 4116 • Toll free fax: 800 555 8912 Europe • 5 Victoria Industrial Estate, Victoria Road, London W3 6UU • Tel: (+44) 20 8896 1000 • Fax: (+44) 20 8896 2000 Asia • Room 605-606, Tower III Enterprise Square • 9 Sheung Yuet Road, Kowloon Bay • Kowloon, Hong Kong • Tel: (+852) 2799 1220 • Fax: (+852) 2799 9325 International • 3030 Laura Lane Middleton, WI 53562 • Tel: (+1) 608 831 4116 • Fax: (+1) 608 836 1736 • Toll free: 800 688 4116 • Toll free fax: 800 555 8912 Web: www.etcconnect.com • Email: mail@etcconnect.com Copyright © 2000 Electronic Theatre Controls, Inc., All Rights Reserved. All product information and specifications subject to change. Source FourTM products protected by U.S. Patent Numbers: 5,268,613, 5,345,371, 5,544,029 and 5,446,637, Japanese Patent Number: 2,501,772. US and International Patents Pending.