

MEASUREMENT MICROPHONE

M4260





M2210
Enhanced Performance

FEATURES

- Build-in Pre-amplifier
- Electronic Data Sheet
- Easy Calibration
- M2210 Enhanced Performance Measurement Microphone with Class 1 frequency response acc. to IEC 61672-1
- M4260 Measurement Microphone with Class 2 frequency response acc. to IEC 61672-1

APPLICATIONS

- Measurement microphones for sound level monitoring and room acoustical measurements.
- Microphones can be connected with the ASD Cable for measurements at remote locations or reducing acoustical reflections.
- The M4260 and M2210 measurement microphones form with the XL2 a comprehensive sound level meter and acoustic analyzer.

INTRODUCTION

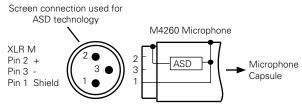
The plug-on measurement microphones M4260 or M2210 form together with the XL2 a comprehensive sound level meter and acoustic analyzer. The microphones are 48 VDC phantom powered and include an electronic data sheet.

Integrated Preamplifier

The microphone bodies contain the pre-amplifier and require 48 VDC phantom power supply for operation. They combine high dynamic range and wide frequency range with low noise. The measurement microphones can also be connected with the ASD Cable to the XL2 Audio and Acoustic Analyzer for measurements at remote locations or reducing acoustical reflections.

ELECTRONIC DATA SHEET

The M4260 and M2210 measurement microphones include an electronic data sheet. The automated sensor detection (ASD) of the XL2 Analyzer reads this data sheet, enabling the XL2 to automatically recognize the microphone model, sensitivity and calibration data. This ensures correct measurement results using the M4260 or M2210 microphones.



Connection Diagram of Measurement Microphones M4260 and M2210 - Enhanced Performance

CONNECTING TO XL2

Microphone plugs directly to the XL2

The XL2 automatically reads ASD electronic data sheet of the connected microphone as follows:

- Connect the measurement microphone to the XL2.
- Switch on the XL2 with the on/off button.
- The XL2 reads the electronic data sheet of the connected microphone during a short initialization process prior the first measurement

Microphone Connection via the ASD Cable

The measurement microphones M4260 and M2210 can be connected with the ASD Cable to the XL2 Audio and Acoustic Analyzer for measurements at remote locations or reducing acoustical reflections. The ASD Cable includes a separate line for transmitting the electronic data sheet to the XL2, thus not affecting the measurement data.

The electronic data sheet is transmitted via the XLR connector's housing and the shield lead of the ASD Cable. Do not touch these parts during the short initialization period to ensure the complete data sheet is recognized by the XL2. The automated sensor detection does not disturb any measurements. You may chain up to 4x ASD Cables together in tandem. The ASD technology supports accurate data communication up to a length of 20 meters (= 65 feet).

Microphone Connection via a professional Audio Cable

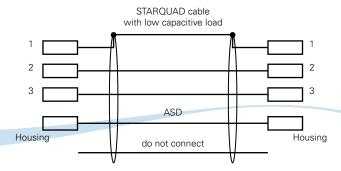
For distances longer than 20 meter (= 65 feet) use a high quality, low capacitance standard professional audio cable. In this scenario, no separate data line for the transmission of the electronic data sheet is available, thus the microphone sensitivity has to be entered manually into the XL2 Analyzer.

0 0

	M4260	M2210 - Enhanced Performance
Microphone Type	Omni-directional, pre-polarized condenser, free field microphone	
Capsule /Transducer	1/4" permanently installed capsule	1/2" detachable capsule with 60UNS2 thread
Flatness	Class 2 (IEC61672-1) < ±1 dB @ 100 Hz - 1250 Hz < ±3 dB @ 20 Hz - 20 kHz	Class 1 (IEC61672-1) < ±1 dB @ 100 Hz - 4 kHz < ±2 dB @ 10 Hz - 20 kHz
Frequency Range	20 Hz - 20 kHz	1 Hz - 20 kHz
Residual Noise Floor typ.	27 dB(A)	18 dB(A)
Upper Limit of Dynamic Range typical	136 dB	145 dB
Sensitivity typical	-30 dBV/Pa ±4 dB (30 mV/Pa @ 1kHz)	-34 dBV/Pa ±3 dB (20 mV/Pa @ 1kHz)
Temperature coefficient	0.05 dB / °C @ +10 to +50°C	0.01 dB / °C @ -10 to +50°C
Electronic Data Sheet	NTi Audio ASD according IEEE P1451.4 V1.0, Class 2, Template 27	
Output Impedance	100 Ohm balanced	
Power Supply	48 VDC phantom power, 3 mA typical	
Dimensions	Lenght 150 mm (5.9"), diameter 20.5 mm (0.8")	
Connector	Balanced 3-pole XLR	

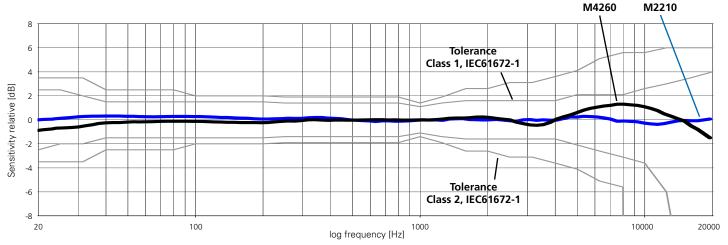
- o M4260 Measurement Microphone S/N =Sensitivity = mV/Pa
- o M2210 Enhanced Performance Measurement Microphone S/N =Sensitivity = mV/Pa

Technical specifications of ASD Cable:



Capacity between ASD line to shield < 2.7nF

TYPICAL FREQUENCY RESPONSE



(free field conditions @ reference direction 0°)

Content

- M4260 or M2210 Measurement Microphone
- User Manual
- Pouch. NTi Audio #: 600040030
- 1/4" Windscreen, NTi Audio #: 150000024 or 1/2" Windscreen, NTi Audio #: 150000025
- Microphone-holder + Adapter 5/8" 3/8" NTi Audio #: 160000039

Notes

- Use the microphone for the intended purpose only.
- Protect the microphone from contamination by always using the supplied windscreen.
- Never use the microphone in a damp or wet environment.
- Do not jar or drop the microphone.
- Do not remove the microphone protective grid.
- Do not touch the microphone membrane.
- Remove the white dust cap of the M2210 measurement microphone prior to use.

Warranty Terms

NTi Audio guarantees the measurement microphone and its components against defects in material or workmanship for a period of one year from the date of original purchase. Read the full warranty terms at www.nti-audio.com.

NTI AUDIO WORLDWIDE

NTi Audio AG Im alten Riet 102 9494 Schaan Liechtenstein, Europe Tel.: +423 239 6060 Fax: +423 239 6089 info@nti-audio.com

www.nti-audio.com

NTI Americas PO Box 231027 Tigard, Oregon 97281 USA Tel.:

+1 503 684 7050 +1 503 684 7051 americas@nti-audio.com

ACCESSORIES

ASD Cable

The ASD Cable allows for extended connections of the measurement microphones M4260 or M2210, while maintaining the automated sensor detection functionality. You may chain up to 4x ASD Cables together in tandem. Length = 5 meter (16 ft) NTi Audio #: 600 000 336

Sound Calibrator

Class 1 sound calibrator providing 114 dBSPL @ 1 kHz for the reference frequency calibration of measurement microphones NTi Audio #: 640 300 101

CALIBRATION

Calibration Certificate for new Microphone

An individual calibration certificate may be ordered together with the new product. The standardized capsule dimensions allow easy calibration by 1/2" calibrators. The M4260 requires a 1/4" calibration adapter.

Calibration and Service

The M4260 and M2210 measurement microphones are recommended to be calibrated at yearly intervals. A detailed calibration certificate will be issued following the standards FN ISO / IFC 17025. For service and calibration follow the guidelines at ww.nti-audio.com/service.

NTI China Room 722, 7F, Building 6-3A, No 1388. Bin He Rd. 215000 Suzhou, China Tel.: +86 512 6802 0075 Fax: +86 512 6802 0097 china@nti-audio.com

NTI Japan Ryogokusakamoto Bld. 1-8-4 Ryogoku, 130-0026 Sumida-Ku Tokyo, Japan

Tel.: +81 3 3634 6110 +81 3 3634 6160 japan@nti-audio.com

All information subject to change without notice. M4260, M2210 and XL2 are trademarks of NTi Audio AG.

0







































0

0 0 0

0 0 0 0 0 0