



Constant Directivity Horn

KEY FEATURES

- Designed for compression drivers with 1.4" throat diameter
- It provides uniform response, on and off-axis with a neutral and natural frequency reproduction
- Coverage angles of 80° in the horizontal plane and 50° in the vertical plane
- Precise directivity control in the pass band
- Its square form provides more versatility to mount it in the box



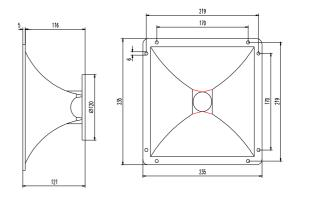
GENERAL DESCRIPTION

This 1.4" entry horn is designed to provide uniform on and off-axis response. The constant directivity characteristics of this model ensure the ability to cover 80° wide horizontally and 50° wide vertically, at virtually any frequency within its operational range. To ensure freedom of resonance, this flare is constructed of cast aluminium, with flat front finish for an easy flush mounting.

TECHNICAL SPECIFICATIONS

on a 101.6 mm. diameter bolt circle.

Throat diameter		36 mm. 1.4 in.
Horizontal beamwidth		80º (+16º, -32º)
		(-6 dB, 1 - 20 kHz)
Vertical beamwidth		50º (+29º , -14º)
	(6 dB, 1.6 - 20 kHz)
Directivity factor (Q)	12.4 (ave	erage 0.63 - 16 kHz)
Directivity index (DI)	10.5 dB (+3.5 dB, -3.2 dB)	
Cutoff frequency		800 Hz
Dimensions (WxHxD)	235x235x120 mm.	9.25x9.25x4.72 in.
Cutout dimensions (WxH)	204x202 mm.	8.03x7.95 in.
Net weight	1.2 kg.	2.64 lb.
Shipping weight	1.53 kg.	3.37 lb.
Construction:		
Cast aluminium.		
Connection of driver by four screws		



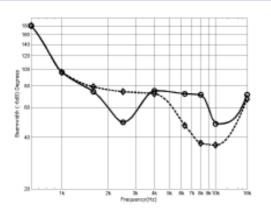
DIMENSION DRAWINGS




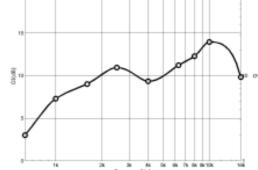


Constant Directivity Horn

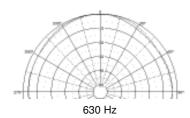
-6 dB BEAMWIDTH *

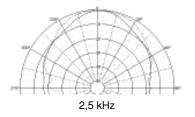


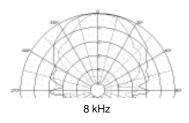




POLAR RESPONSE **

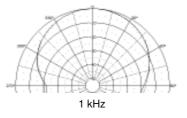


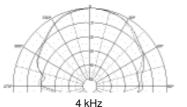


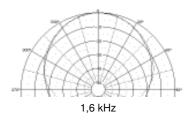


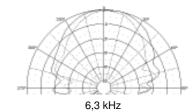
Notes:

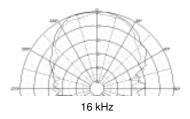
*Horizontal beamwidth is represented by the heavy line. Vertical beamwidth is represented by the discontinuous line.











** Horizontal response is represented by the heavy line. Vertical response is represented by the discontinuous line. The polar plots are reproduction of measurements done with single sinusoidal signal tones, at the indicated frequencies. The microphone was placed 2m. from the horn, and rotation was about the centre of the emitter source.



10 kHz

Polígono Industrial Moncada II · C/. Pont Sec, 1c · 46113 MONCADA - Valencia (Spain) · Tel. (34) 96 130 13 75 · Fax (34) 96 130 15 07 · http://www.beyma.com · E-mail: beyma@beyma.com ·